




Antenna Measurement System 370/600 MHz to 4/6 GHz

The MegiQ Antenna Measurement System (AMS) is a compact test system that performs 3-axis radiation pattern measurement in non-anechoic spaces.

With a frequency range of 370 or 600MHz to 4GHz or 6GHz it is well suited for characterization and measurement of Antenna Radiation Patterns, Antenna Gain, ERP, TRP, Field Strength.

Extensive evaluation has shown that – with reasonable setup - the accuracy of the AMS is similar to that of anechoic test labs.

Characterize wireless devices of today, like IOT devices, routers, phones, domotica products, electronic gadgets, tablets, laptops, RF-modules etc.



Measure Antenna Patterns in minutes

No anechoic chamber required

The AMS has proven to be a tremendous asset during the development and evaluation of wireless devices. The improved product performance as well as the savings on time consuming range tests and test-lab measurements will pay for the AMS in just a few projects.

Features

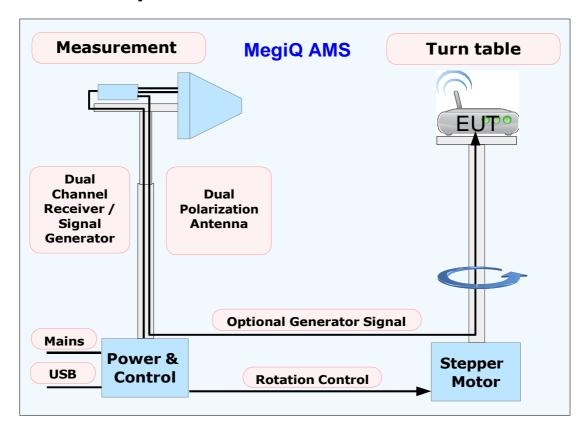
- Measurement of RF device constant carrier or packet stream radiation patterns.
- Frequency range 370 / 600 MHz to 4 / 6 GHz.
- Uncertainty 1dB (anechoic). Repeatability 0.5dB
- Measuring distance 0.8 to 3 meter.
- 3-axis measurement. Plots per axis and 3D.
- Simultaneous Horizontal and Vertical polarization measurement.
- Simultaneous measurement of harmonic radiation.
- Narrow antenna beam width for nonanechoic environments.

- Minimum step size 2 degrees.
- Integrated PC software suite supports measurement setup, rotation control, graphing, data storage and report generation.
- Plots of radiated power ERP (dBm), Antenna Gain (dBi), Field Strength (dBuV/m).
- Calculation of TRP, Minimum, Maximum and Average radiation.
- Optional Generator output for standalone antenna measurement.
- Optional Heavy Duty turntable (30kg).
- Optional Laser direction pointer.

www.bncscientific.com

S

Measurement System



Measurement

- Antenna height 100cm to 170cm.
- Dual Polarization Antenna.
- Dual channel measuring receiver.
- Generator output (option).
- Rotation controller unit.

Ph: 415.453.9955

- · Power supply.
- USB connection for computer control.

Turn Table

- Height 70cm and 130cm.
- Stepper motor drive.
- 30 seconds per rotation.
- Smooth acceleration.
- Table size 28 x 28cm.
- Max EUT weight: 7.5kg.
- Heavy Duty table: 100 x 50cm, 30kg.

The AMS rotates an object on the turntable and measures the radiation. With a rotation around the X, Y and Z axis the software plots the patterns and calculates statistics including Total Radiated Power (TRP). Each measuring point can contain a sweep of multiple frequencies, so that multiple radiation patterns can be measured in one rotation sequence.

With the Generator option the AMS can also perform an antenna sweep and show the antenna gain over frequency.

The AMS comes with an object fixture for small devices that allows easy positioning of the EUT in orthogonal positions on the object table. A labeling system helps the user to keep track of the axes.

The AMS system works well in a moderate space. A $4\times4\times3$ meter room works well above 800MHz. For smaller spaces or lower frequencies a few strategic absorbers may be required.

A report on accuracy evaluations of the AMS is available on request.

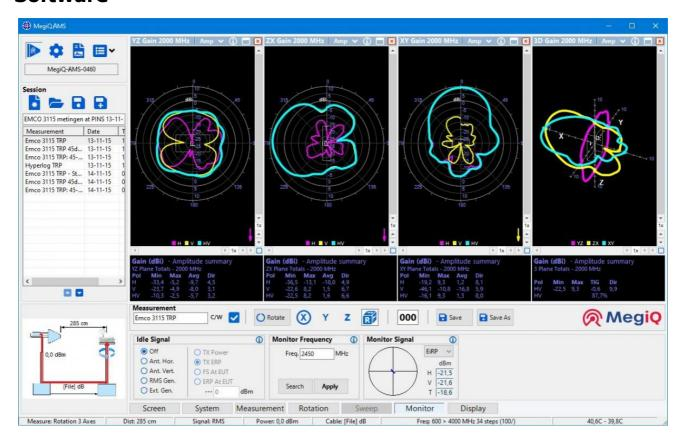
www.bncscientific.com

AMS0440 - AMS0460 AMS0640 - AMS0660

S

Software

Ph: 415.453.9955



The AMS software controls the measurement system and allows easy setup and performing the measurements, organizing the data and create reports. It will guide the user through the 3 rotation axis steps.

For EUT with a constant carrier or packet stream mode the AMS is used in a passive mode to rotate the EUT and record the field strength. For constant carriers, the receiver can measure multiple frequencies for each measurement point so that harmonic patterns (up to 4 or 6 GHz) can be measured simultaneously. The minimum step size is 2 degrees.

For EUT without a transmitter (prototype or standalone antenna) the Generator output can be used to feed a test signal to the EUT. In this mode the AMS can measure rotation patterns (at up to 30 frequencies simulations) or perform a frequency sweep of the antenna gain. The Sparameters of the feed coax can be imported to compensate for the loss and impedance of the cable.

In idle mode the AMS monitors the signal and shows the polarization in real time. It can also transmit a carrier with a calibrated power on the horizontal or vertical antenna.

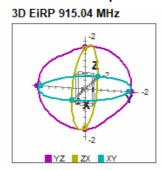
The results can be presented in Antenna Gain (dBi), Radiated Power EiRP (dBm) or Field Strength (dBuV/m). The software calculates statistics such as Min/Max level, Average, Total Radiated Power (TRP), Antenna Efficiency (dBi) and Directivity (dB).

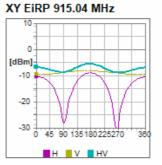
The rotation table can be controlled manually and a rotation offset aides in the rotation of large objects.

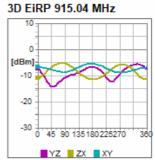
Measurements

Antenna rotation and linear patterns

XY EIRP 915.04 MHz

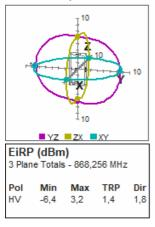


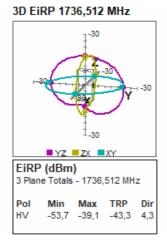


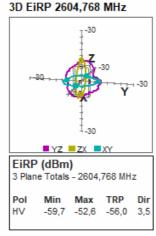


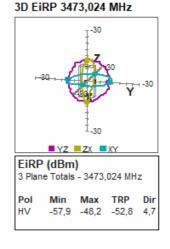
Harmonics

3D EiRP 868,256 MHz



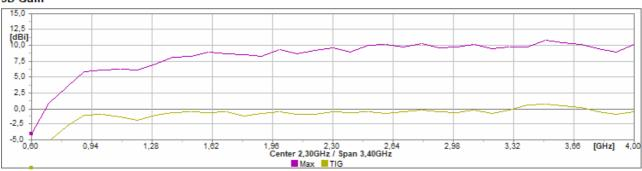







Max gain and efficiency over frequency

3D Gain



Beam Max Gain, Front to Back ratio, Beam Width over frequency



Ph: 415.453.9955 www.bncscientific.com



AMS0440 - AMS0460 AMS0640 - AMS0660

AMS Specifications

	AMS0440 / AMS0460 AMS0640 / AMS0660	unit
Frequency		
Frequency range	370 – 4000 / 370 - 6000 600 – 4000 / 600 – 6000	MHz
Frequency accuracy	2	ppm
Frequency resolution	5	kHz
Measurement		
Antenna Height	100 - 164	cm
Measuring distance	80 - 300	cm
Antenna polarization	Dual polarization antennas	
Receiver	Dual channel receiver	
Phase coherency	Phase coherent between H and V polarization	
Base Receiver bandwidth	20	kHz
Minimum Field Strength	75 – 90 / 75 - 100	dBuV/m
Measurement accuracy (anechoic)	+/- 1.0	dB
Repeatability	0.5	dB
Turn Table		
Height	70 / 130	cm
Platform	28 x 28	cm
Max load	7.5	kg
Stepper motor rotation speed	30	sec / Rot
Connections		
Power	95 - 240	VAC
PC Interface	USB 2.0	

Ph: 415.453.9955 www.bncscientific.com



AMS0440 - AMS0460 AMS0640 - AMS0660

Generator (option)		
Port Connector	SMA female	
Frequency range	370 - 4000	MHz
	600 – 4000	
Output level	-30 - +5	dBm
Heavy Duty Turn Table (option)		
Height	110	cm
Platform	100 x 50	cm
Max load	30	kg
Laser Pointer (option)		
Laser class	Class 2 / < 1mW	
PC Software		
Operating System	Windows XP – Windows 10	
PC minimum requirements	Pentium I3 – 2 GHz	
PC recommended requirements	Pentium I5 – 2.4 GHz	
Measurement Characteristics		
Physical Quantities	Field Strength	dBuV/m
	Effective Isotropic Radiated Power	dBm
	Antenna Isotropic Gain	dBi
	Antenna efficiency	dB, %
Amplitude Statistics	Min, Max, Average	
	Total Radiated Power	
	Total Isotropic Gain	
Beam Statistics	Beam Center	
	3dB Beam Width	
	10dB Beam Width	
	Front / Back ratio	
Graphs	Gain, Phase over Frequency	
	Statistics over Frequency	
	Polar Rotation Patterns	
	Linear Rotation Patterns	

Ph: 415.453.9955 www.bncscientific.com